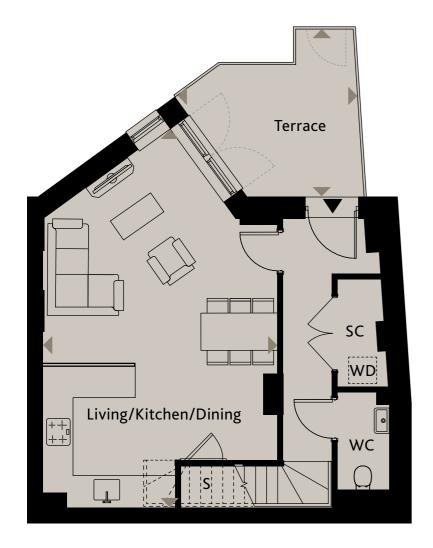
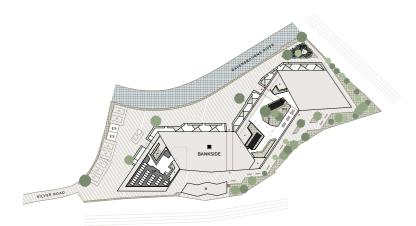
## **DUPLEX 001**

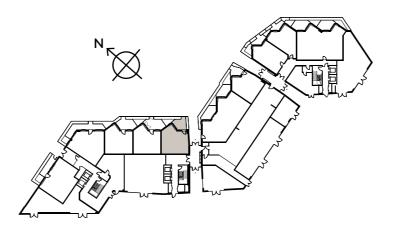
BANKSIDE GROUND & 1ST FLOOR





LOWER UPPER







## **LEWISHAM**

SE13

## LOWER FLOOR

Living/Kitchen/Dining	8.03m x 5.01m	26'4" x 16'5"
Terrace	3.85m x 3.60m	12'7" x 11'9"
UPPER FLOOR		
Bedroom 1	5.44m x 3.43m	17'10" x 11'3"
Bedroom 2	3.84m x 3.66m	12′7″ x 12′0″

Ceiling heights may vary with areas below 2.3 meters, please speak to a member of the sales team for more information.

Floorplans shown for Square Roots Lewisham are for approximate measurements only. Exact layouts and sizes may vary. All measurements may vary within a tolerance of +/-50mm. The dimensions are not intended to be used for carpet sizes, appliance sizes or items of furniture. Furniture layouts are indicative only. Kitchen layout indicative only. Please ask Sales Consultant for further information.